

OUR STANDARDS IN STARTER-GENERATOR MANUFACTURING ARE UNMATCHED!

For over forty years, APC has been committed to being the leader and industry standard in the design and manufacture of aircraft electrical systems. Today this goal and pledge has not changed, neither has our commitment to serving our customers, the quality of our products, or company ownership. In fact, while most other manufacturers are changing hands, consolidating and moving their manufacturing location, APC has continued to operate under the same name, ownership and manufacturing facility.

APC has long been recognized for its outstanding product achievements in the aircraft industry. The successful performance of our starter-generators in the field is the culmination of our many tried and true design attributes, and skilled manufacturing techniques. Our starter-generators are manufactured and assembled with only the highest quality components. Even today, some components of our generators are being produced by hand. The workmanship that goes into our products is second to none.

Far more advances in generator design and performance are being made everyday. Even while industry practices and standards are rapidly changing, APC has welcomed these challenges and continuously evolves along with industry trends in today's market. With the most up-to-date technologies and product knowledge close at hand, APC has stepped into the forefront of generator design. APC's product line of startergenerators covers all industry requirements. APC meets these required standards for single and multiengine helicopters, as well as fixed wing, commuter, military and business jets. Our generators are also used in auxiliary power units (APU) installed on some of the world's finest aircraft.

APC continues to make every effort to prevent product failure, and has been highly successful in this aspect. Our generators contain components such as armatures insulated with the highest standards in place. The armatures and stators are vacuum impregnated with an epoxy-type varnish. The wedge-type insulation manufactured for our generators and steel banding allows for safe over-speed conditions. Shunt coils are 100% wrapped, preventing internal shorts. APC's generators exhibit tolerance to high operating temperatures, surpassing many others. This high temperature capability yields a longer life of the generator. Brush and commutator wear is minimal over time, also leading to a longer life. A reinforced construction of the commutator head eliminates bearing failures. APC's bearings are carefully selected and packed with high temperature grease. Our products are manufactured and tested to very tight tolerances, which allows for less wear and vibration. Our current TBO, (Time between Overhauls) far exceeds the current industry standard. Our overhaul process and procedures are very strict and cost-effective, ultimately assuring our customers the best quality results.

Currently our starter-generators are rated from 150 to 400 amperes. The rated power output ranges from 4.5 to 12 kilowatts. Typical speed range for our starter-generators is from 7,000 to 13,000 rpm. Typical starter outputs, rated at 1000 rpm with an input of 20 volts, are valued between 3.8 and 12.5 horsepower.

2

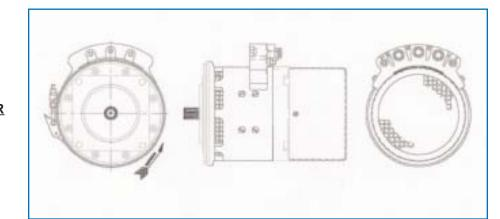
APC's generators offer many solutions for different customers with various needs and requirements. APC's generators can be manufactured with different types of cooling systems, according to the aircrafts interface requirements. Many of our generators are self-cooled with the aid of a fan, with some generators blast-cooled, also with the aid of a fan. Various types of mountings are used which can allow our customers to choose a generator that best suits their particular requirements. Radio noise can often be problematic. APC manufactures generators in which the radio noise is virtually eliminated. Minimizing these unwanted factors in starter-generators is an important goal and commitment of APC. High vibrations can cause many negative effects on generators when in operation. Our starter-generators exhibit radial vibrations of less than .001 inches at maximum, assuring that our products are capable of maximum performance, as well as being of excellent quality.

APC designs and manufactures starter-generators that are far superior in architecture and performance. Our generators are manufactured for high performance while the price to our customers is extremely competitive. Adding to that, worldwide technical support is available for APC's generators, making overhaul and repair accessibility most convenient. At APC our motto is, "the Customer is the Focus of Everything We Do", and every effort is made to place the customer's needs in the forefront. We continuously strive to meet and exceed our customer's expectations. We do this through the most technologically-advanced product designs for superior performing products and practicing lean manufacturing techniques to keep costs down and passing on the savings to our customers. Our customer service staff is number one in the business, and combined with the entire staff at APC, our business goals have been achieved overall in terms of Quality, Price and Delivery. If you haven't already, call us toll-free at 1-877-4APCMFG, (1-877-427-2634), to learn why APC continues to be the most trusted OEM in the industry today.

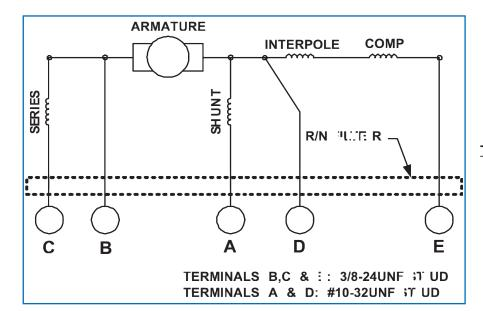




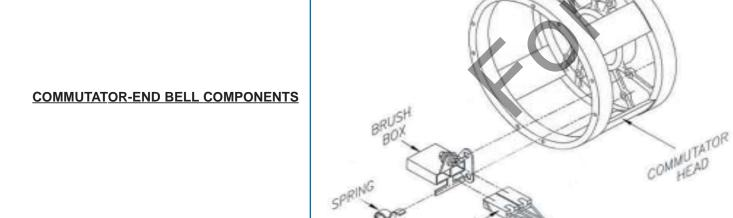
APC "XL" Series Starter-Generators are known for the highest quality and dependability since 1960.

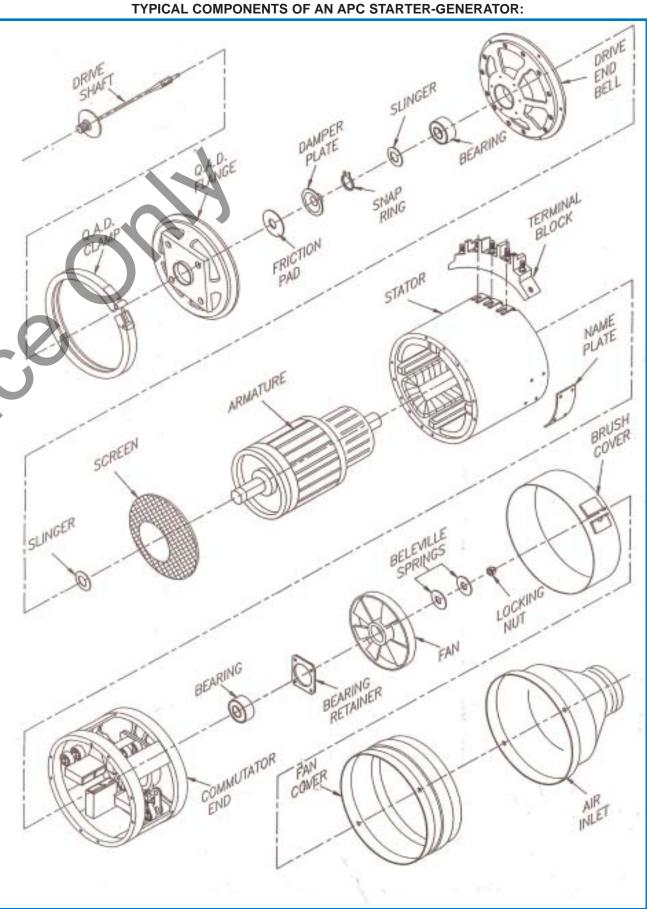


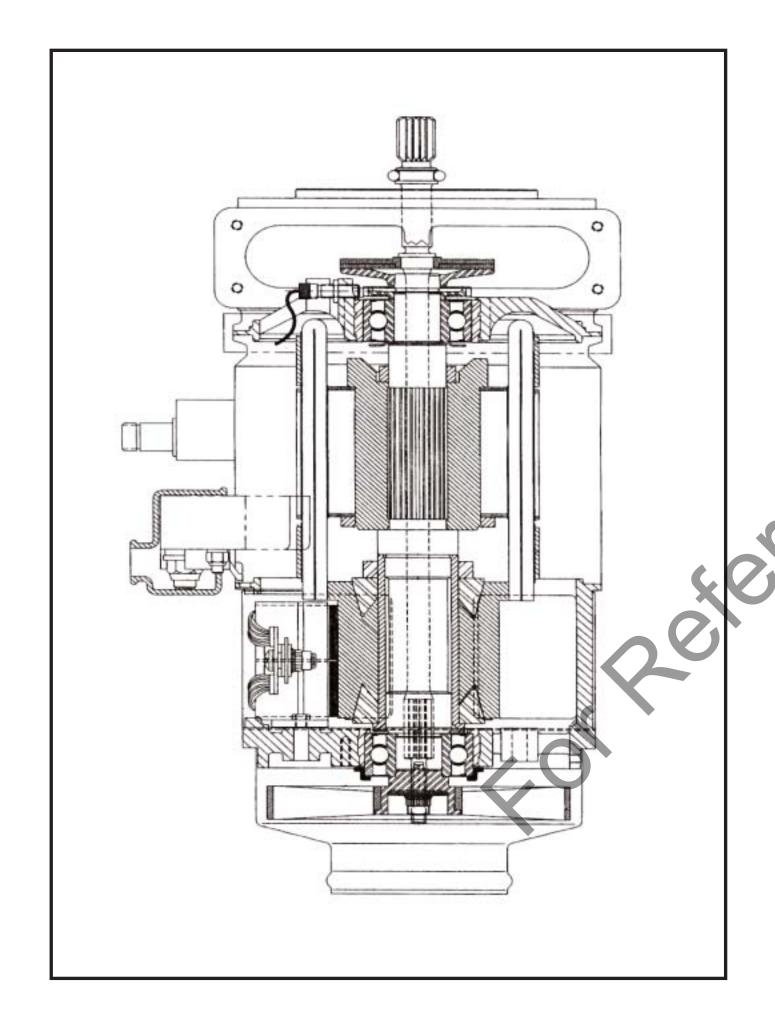
TYPICAL STARTER-GENERATOR CONFIGURATION



TYPICAL WIRING DIAGRAM







APC STARTER-GENERATOR SERIES AT A GLANCE:

		OSIA			ILO AI A	OLAHOL.		
MODEL SERIES	RATED VOLTAGE	RATED OUTPUT	SPEED RANGE	CONTINUOUS LOAD WITHIN SPEED RANGE	TYPICAL STARTER OUTPUT AT 1000 RPM WITH 20 V INPUT	MAXIMUM STARTER VOLTAGE	MAXIMUM OPERATING ALTITUDE	COOLING TYPE
150SG SERIES	28.5 V DC	4.5 kW	8,100-12,000 RPM	150 AMPS	3.8 HP	28 V DC	25,000 FT	SELF-COOLED WITH FAN
160SG SERIES	28.5 V DC	4.8 kW	8,100-12,000 RPM	160 AMPS	4.0 HP	28 V DC	25,000 FT	SELF-COOLED WITH FAN
200SGL SERIES	28.5 V DC	6.0 kW	7,050-12,000 RPM	200 AMPS	5.8 HP	28 V DC	45,000 FT	BLAST COOLED WITH FAN
200SG SERIES	30 V DC	6.0 kW	7,800-12,000 RPM	200 AMPS	6.4 HP	28 V DC	35,000 FT	BLAST COOLED WITH FAN
250SG SERIES	30 V DC	7.5 kW	6,900-12,000 RPM	250 AMPS	8.0 HP	28 V DC	35,000 FT	BLAST COOLED WITH FAN
300SGL SERIES	28 V DC	9.0 kW	7,200-12,000 RPM	300 AMPS	9.8 HP	28 V DC	55,000 FT	BLAST COOLED WITH FAN
300SG SERIES	30 V DC	9.0 kW	7,700-12,175 RPM	300 AMPS	10.1 HP	28 V DC	50,000 FT	BLAST COOLED WITH FAN
400SG SERIES	30 V DC	12 kW	7,200-12,000 RPM	400AMPS	12.5 HP	28 V DC	55,000 FT	BLAST COOLED WITH FAN







160SG SERIES



200SGL SERIES



200SG SERIES



250SG SERIES



300SGL SERIES



300SG SERIES



400SG SERIES



APC 150SG SERIES GENERATORS

The 150 AMP series starter-generators were designed for the starting of turbine engines. This starter-generator is used as an engine-driven source of DC power and are normally rated at 28.5 volts, 150 amperes over a speed range of 8,100 - 12,000 rpm.

Interpole and compensating winding are provided in the negative circuit to prevent field distortion and insure favorable commutation conditions.

TYPICAL AIRCRAFT APPLICATIONS:

AGUSTA

EUROCOPTER: AS350B, AS35N, AS355

BELL: 206A, B, L MD HELICOPTER

PILATUS: BRITTAN/NORMAN U.S. ARMY: OH-56, OH-58

U.S. COAST GUARD: H65, DAUPHINE

SCHWEIZER: 330T VALMET: L-90TP



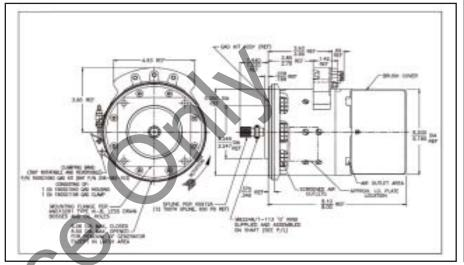
DESIGN FEATURES:

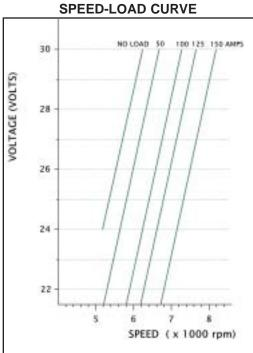
- Super precision bearings are carefully selected and packed with high temperature grease to fit each application.
- → Latest high temperature insulating materials used for longer life.
- → Wedge type armature construction and steel banding insure safe over speed condition.
- Armatures and field coils are vacuum impregnated to insure maximum insulation performance.
- Reinforced construction of commutator head minimizes brush failure, and possibility of bearing failure due to head vibration.
- Dynamic balancing to 5 grain-inches is performed on each armature and fan.
- Cast aluminum axial fan provides more cooling air throughout entire speed range and eliminates blade flattening at high speed.
- Improved drive shaft and damper are designed for longer life.
- Armature conductors are silver brazed to the commutator risers for maximum durability.

PRODUCT SPECIFICATIONS:


LENGTH:	8.0 INCHES	MAXIMUM OVERSPEED:	14,000 RPM
DIAMETER:	5.25 INCHES	TYPICAL STARTER OUTPUT AT 1000 RPM WITH 20V INPUT:	3.8 HP
WEIGHT (APPROXIMATE):	18 LBS	MAXIMUM OPERATING ALTITUDE:	25,000 FT
RATED OUTPUT:	4.5 kW	MAXIMUM STATIC TORQUE:	550 IN-LB.
RATED TERMINAL VOLTAGE:	28.5 V DC	OVER HUNG MOMENT:	65 IN-LB MAX.
COOLING:	SELF-COOLED WITH FAN	RATED START LOCKED ROTOR TORQUE:	10 FTLB 400 AMPS 12 V MAX.
CONT. LOAD WITHIN SPEED RANGE:	150 AMPS	MAXIMUM ALLOWABLE START CURRENT & VOLTAGE:	700 AMPS 28 V
GENERATOR MODE SPEED RANGE:	8,100-12,000 RPM	EQUALIZING VOLTAGE AT RATED LOAD CURRENT:	1.49 -1.97 V
MINIMUM SPEED:	7,200 RPM 26 V 120 AMPS	RESISTANCE RANGE IN SERIES WITH THE SHUNT FIELD:	0.5 - 35
MINIMUM SPEED FOR REGULATION:	8,100 RPM 30 V 150 AMPS	ALLOWABLE BRUSH WEAR:	0.450 IN.
MAXIMUM SPEED FOR REGULATION:	13,000 RPM	ALLOWABLE COMMUTAR WEAR:	0.125 IN.

150 AMP SERIES OUTLINE





SPEED-TORQUE CURVE





APC 160SG SERIES GENERATORS

The 160 AMP series starter-generators were designed for the starting of turbine engines. This starter-generator is used as an engine-driven source of DC power and are normally rated at 28.5 volts, 160 amperes over a speed range of 8,100 - 12,000 rpm.

Interpole and compensating winding are provided in the negative circuit to prevent field distortion and insure favorable commutation conditions.

TYPICAL AIRCRAFT APPLICATIONS:

AGUSTA: A109C, F, K, POWER EUROCOPTER: EC-120. EC-130



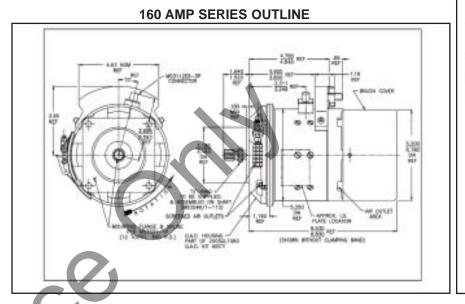
DESIGN FEATURES:

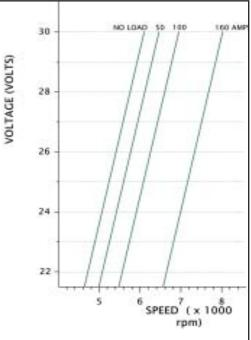
- Armature conductors are silver brazed to the commutator risers for maximum durability.
- Armatures and field coils are vacuum impregnated to insure maximum insulation performance.
- Cast aluminum axial fan provides more cooling air throughout entire speed range and eliminates blade flattening at high speed.
- Dynamic balancing to 5 grain-inches is performed on each armature and fan.
- → Improved drive shaft and damper are designed for longer life.
- → Latest high temperature insulating materials used for longer life.
- Reinforced construction of commutator head minimizes brush failure, and possibility of bearing failure due to head vibration.
- Super precision bearings are carefully selected and packed with high temperature grease.
- → Wedge type armature construction and steel banding insure safe over speed condition.

PRODUCT SPECIFICATIONS:

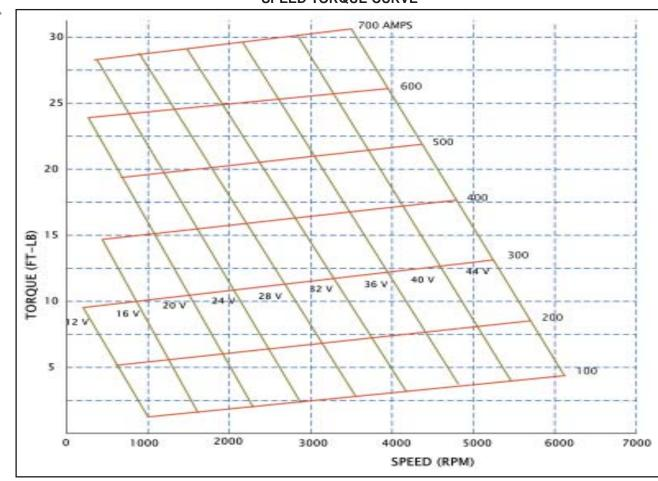
LENGTH:	8.0 INCHES	MAXIMUM OVERSPEED:	14,000 RPM
DIAMETER:	5.25 INCHES	TYPICAL STARTER OUTPUT AT 1000 RPM WITH 20V INPUT:	3.8 HP
WEIGHT (APPROXIMATE):	18 LBS	MAXIMUM OPERATING ALTITUDE:	25,000 FT
RATED OUTPUT:	4.8 kW	MAXIMUM STATIC TORQUE:	850 IN-LB.
RATED TERMINAL VOLTAGE:	28.5 V DC	OVER HUNG MOMENT:	65 IN-LB MAX.
COOLING:	SELF-COOLED WITH FAN	RATED START LOCKED ROTOR TORQUE:	10 FTLB 400 AMPS 12 V MAX.
CONT. LOAD WITHIN SPEED RANGE:	160 AMPS	MAXIMUM ALLOWABLE START CURRENT & VOLTAGE:	700 AMPS 28 V
GENERATOR MODE SPEED RANGE:	8,100-12,000 RPM	EQUALIZING VOLTAGE AT RATED LOAD CURRENT:	1.49 -1.97 V
MINIMUM SPEED:	7,200 RPM 26 V 120 AMPS	RESISTANCE RANGE IN SERIES WITH THE SHUNT FIELD:	0.5 - 35
MINIMUM SPEED FOR REGULATION:	8,100 RPM 30 V 150 AMPS	ALLOWABLE BRUSH WEAR:	0.450 IN.
MAXIMUM SPEED FOR REGULATION:	13,000 RPM	ALLOWABLE COMMUTAR WEAR:	0.125 IN.

SPEED LOAD CURVE





SPEED TORQUE CURVE





APC 200SGL SERIES GENERATORS

The 200SGL AMP series starter-generators were designed for the starting of turbine engines. This starter-generator is used as an engine-driven source of DC power and are normally rated at 28.5 volts, 200 amperes over a speed range of 7,050 - 12,000

Interpole and compensating winding are provided in the negative circuit to prevent field distortion and insure favorable commutation conditions.

TYPICAL AIRCRAFT APPLICATIONS:

MD HELICOPTER: 500, 530, 600N

SIKORSKY: S76A, C, C+

AGUSTA: A119

BELL: 206L-1, 206L-3, 407, 430 **CESSNA: CARAVAN 208** U.S. ARMY: OH-58-D EMBRAER: EMB110 **EUROCOPTER NEW PIPER: MERIDIAN**

PZL: SW4, KANIA GROBE: G140

PILATUS: BRITTEN/NORMAN



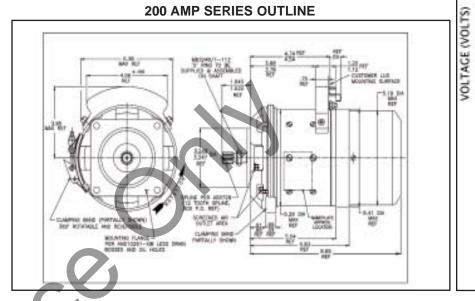
DESIGN FEATURES:

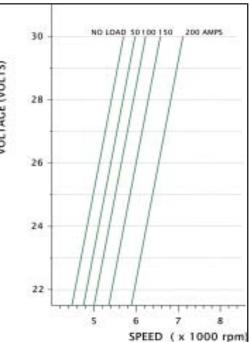
- Improved drive shaft and damper are designed for longer life
- Wedge type armature construction and steel banding insure safe over speed condition.
- Dynamic balancing to 5 grain-inches is performed on each armature and fan.
- Super precision bearings are carefully selected and packed with high temperature grease to fit application as needed.
- Armature conductors are silver brazed to the commutator risers for maximum durability.
- Latest high temperature insulating materials used for longer life.
- Cast aluminum axial fan provides more cooling air throughout entire speed range and eliminate blade flattening at high speed.
- Armatures and field coils are vacuum impregnated to insure maximum insulation perform

PRODUCT SPECIFICATIONS:

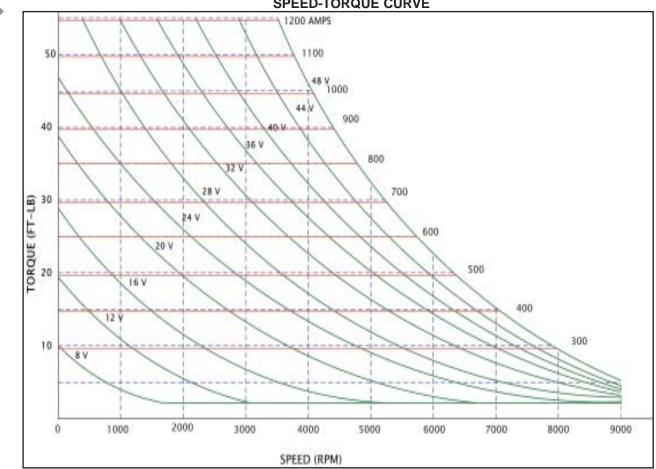
LENGTH:	8.80 INCHES	MAXIMUM OVERSPEED:	14,000 RPM
DIAMETER:	5.30 INCHES	TYPICAL STARTER OUTPUT AT 1000 RPM WITH 20V INPUT:	5.8 HP
WEIGHT (APPROXIMATE):	21.7 LBS	MAXIMUM OPERATING ALTITUDE:	45,000 FT
RATED OUTPUT:	6.0 kW	MAXIMUM STATIC TORQUE:	1100 +/- IN-LB.
RATED TERMINAL VOLTAGE:	28.5 V DC	OVER HUNG MOMENT:	76 IN-LB MAX.
COOLING:	BLAST-COOLED WITH FAN	RATED START LOCKED ROTOR TORQUE:	13 FTLB 400 AMPS 12 V MAX.
CONT. LOAD WITHIN SPEED RANGE:	200 AMPS	MAXIMUM ALLOWABLE START CURRENT & VOLTAGE:	1000 AMPS 28 V
GENERATOR MODE SPEED RANGE:	7,050-12,000 RPM	EQUALIZING VOLTAGE AT RATED LOAD CURRENT:	1.49 -1.97 V
MINIMUM SPEED:	7,200 RPM 28.5 V 200 AMPS	RESISTANCE RANGE IN SERIES WITH THE SHUNT FIELD:	0.5 - 35
MINIMUM SPEED FOR REGULATION:	7,050 RPM 26.5 V 200 AMPS	ALLOWABLE BRUSH WEAR:	0.650 IN.
MAXIMUM SPEED FOR REGULATION:	13,000 RPM	ALLOWABLE COMMUTAR WEAR:	0.125 IN.

SPEED-LOAD CURVE





SPEED-TORQUE CURVE





APC 200SG SERIES GENERATORS

The 200SG AMP series starter-generators were designed for the starting of turbine engines. This starter-generator is used as an engine-driven source of DC power and are normally rated at 30 volts, 200 amperes over a speed range of 7,800-12,000 rpm.

Interpole and compensating winding are provided in the negative circuit to prevent field distortion and insure favorable commutation conditions.

TYPICAL AIRCRAFT APPLICATIONS:

U.S. AIR FORCES: AH-1J HARBIN: Y12 U.S. NAVY: UH-IN BELL: 212, 412 MITSUBISHI: MU-2



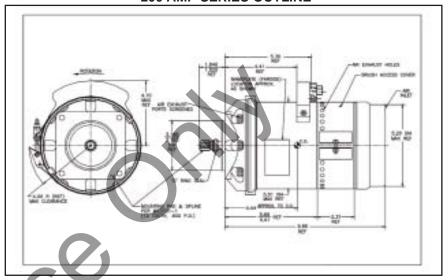
DESIGN FEATURES:

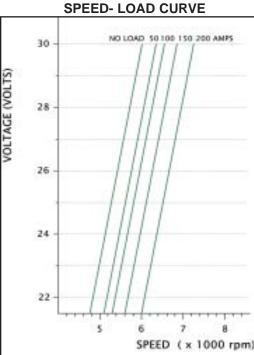
- Wedge type armature construction and steel banding insure safe over speed condition.
- Super precision bearings are carefully selected and packed with high temperature grease to fit application as needed.
- Latest high temperature insulating materials used for longer life.
- Improved drive shaft and damper are designed for longer wear.
- Dynamic balancing to 5 grain-inches is performed on each armature and fan.
- Cast aluminum axial fan provides more air throughout entire speed range and eliminates blade flattening at high speed.
- Armature conductors are silver brazed to the commutator risers for maximum durability.
- Armatures and field coils are vacuum impregnated to insure maximum varnish impregnation.

PRODUCT SPECIFICATIONS:

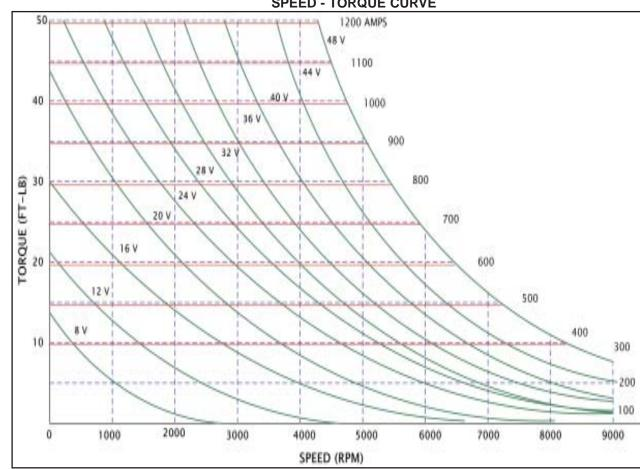
	FRODUCT SELC	II ICATIONS.	
LENGTH:	9.90 INCHES	MAXIMUM OVERSPEED:	14,000 RPM
DIAMETER:	5.50 INCHES	TYPICAL STARTER OUTPUT AT 1000 RPM WITH 20V INPUT:	6.4 HP
WEIGHT (APPROXIMATE):	28.4 LBS	MAXIMUM OPERATING ALTITUDE:	35,000 FT
RATED OUTPUT:	6.0 kW	MAXIMUM STATIC TORQUE:	1500 IN-LB.
RATED TERMINAL VOLTAGE:	30 V DC	OVER HUNG MOMENT:	135 IN-LB MAX.
COOLING:	SELF-COOLED WITH FAN	RATED START LOCKED ROTOR TORQUE:	13 FTLB 400 AMPS 12 V MAX.
CONT. LOAD WITHIN SPEED RANGE:	200 AMPS	MAXIMUM ALLOWABLE START CURRENT & VOLTAGE:	1000 AMPS 28 V
GENERATOR MODE SPEED RANGE:	7,800-12,000 RPM	EQUALIZING VOLTAGE AT RATED LOAD CURRENT:	1.49 -1.97 V
MINIMUM SPEED:	6,700 RPM 26 V 200 AMPS	RESISTANCE RANGE IN SERIES WITH THE SHUNT FIELD:	0.5 - 35
MINIMUM SPEED FOR REGULATION:	7,800 RPM 28.5 V 200 AMPS	ALLOWABLE BRUSH WEAR:	0.650 IN.
MAXIMUM SPEED FOR REGULATION:	13,000 RPM	ALLOWABLE COMMUTAR WEAR:	0.125 IN.

200 AMP SERIES OUTLINE





SPEED - TORQUE CURVE





APC 250SG SERIES GENERATORS

The 250SG AMP series starter-generators were designed for the starting of turbine engines. This starter-generator is used as an engine-driven source of DC power and are normally rated at 30 volts, 250 amperes over a speed range of 6,900-12,000 rpm.

Interpole and compensating winding are provided in the negative circuit to prevent field distortion and insure favorable commutation conditions.

TYPICAL AIRCRAFT APPLICATIONS:

BEECH: 90, 100, 200

DORNIER/HINDUSTAN: DO-228

PIPER: CHEYENNE PA31

SCHAFFER: DC-3 TURBINE CONV.

DEHAVILLAND: TWIN OTTER

AYRES THRUSH

MYASISHCHEV: M-101 GZHEL

AIR TRACTOR WALTERS A/S

RAYTHEON: KING AIRS



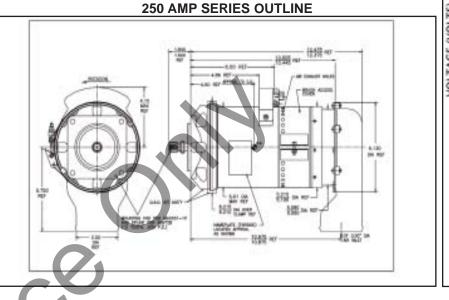
DESIGN FEATURES:

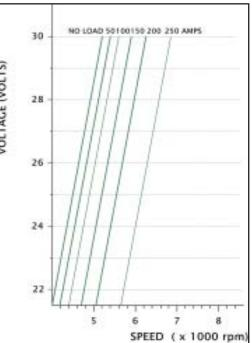
- Armature conductors are silver brazed to the commutator risers for maximum durability.
- → Latest high temperature insulating materials used for longer life.
- Armatures and field coils are vacuum impregnated to insure maximum insulation performance.
- Dynamic balancing to 5 grain-inches is performed on each armature and fan.
- Cast aluminum axial fan provides more cooling air throughout entire speed range and eliminates blade flattening at high speed.
- Super precision bearings are carefully selected and packed with high temperature grease to fit application as needed.
- → Wedge type armature construction and steel banding insure safe over speed condition.
- Improved drive shaft and damper are designed for longer life.

PRODUCT SPECIFICATIONS:

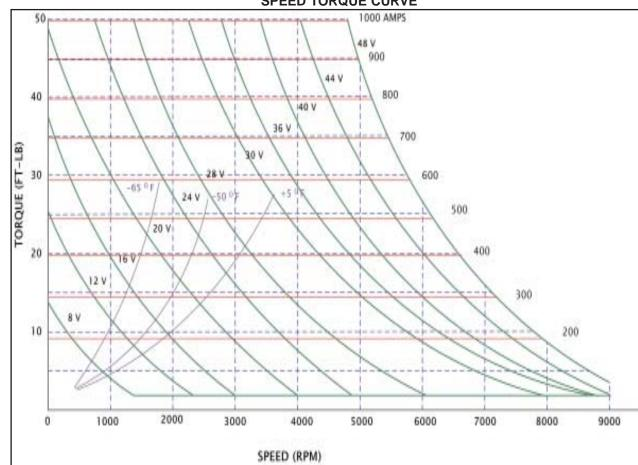
LENGTH:	10.55 INCHES	MAXIMUM OVERSPEED:	14,000 RPM
DIAMETER:	5.52 INCHES	TYPICAL STARTER OUTPUT AT 1000 RPM WITH 20V INPUT:	8.0 HP
WEIGHT (APPROXIMATE):	31.6 LBS	MAXIMUM OPERATING ALTITUDE:	35,000 FT
RATED OUTPUT:	7.5 kW	MAXIMUM STATIC TORQUE:	1500 IN-LB.
RATED TERMINAL VOLTAGE:	30 V DC	OVER HUNG MOMENT:	150 IN-LB MAX.
COOLING:	BLAST-COOLED WITH FAN	RATED START LOCKED ROTOR TORQUE:	20 FTLB 500 AMPS 12 V MAX.
CONT. LOAD WITHIN SPEED RANGE:	250 AMPS	MAXIMUM ALLOWABLE START CURRENT & VOLTAGE:	1200 AMPS 28 V
GENERATOR MODE SPEED RANGE:	6,900-12,000 RPM	EQUALIZING VOLTAGE AT RATED LOAD CURRENT:	1.49 -1.97 V
MINIMUM SPEED:	6,200 RPM 26 V 250 AMPS	RESISTANCE RANGE IN SERIES WITH THE SHUNT FIELD:	0.5 - 35
MINIMUM SPEED FOR REGULATION:	6,900 RPM 30 V 250 AMPS	ALLOWABLE BRUSH WEAR:	0.625 IN.
MAXIMUM SPEED FOR REGULATION:	13,000 RPM	ALLOWABLE COMMUTAR WEAR:	0.200 IN.

SPEED LOAD CURVE





SPEED TORQUE CURVE





APC 300SGL SERIES GENERATORS

The 300SGL AMP series starter-generators were designed for the starting of turbine engines. This starter-generator is used as an engine-driven source of DC power and are normally rated at 28 volts, 300 amperes over a speed range of 7,200-12,000 rpm.

Interpole and compensating winding are provided in the negative circuit to prevent field distortion and insure favorable commutation conditions.

TYPICAL AIRCRAFT APPLICATIONS:

AERMACCHI: S211 TRAINER BEECH: 1900, 1900D

CESSNA: CITATION 560, ENCORE, EXCEL, CJ1, CJ2, & APU

AGUSTA: AB139

P&WC: UH-1 RE-ENGINE

BASLER: DC-3 TURBINE CONVERSION DEHAVILLAND: DASH 8-100, 200, 300

PZL: 130 IBIS: AE270



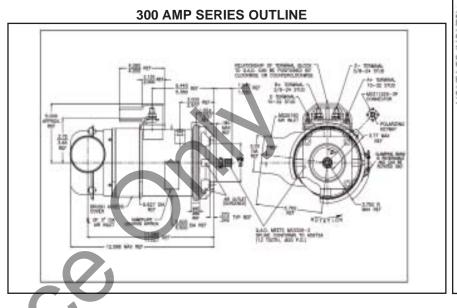
DESIGN FEATURES:

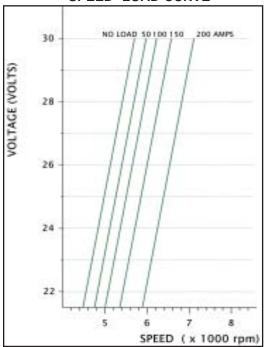
- Super precision bearings are carefully selected and packed with high temperature grease to fit application as needed.
- → Wedge type armature construction and steel banding insure safe over speed condition.
- Armature conductors are silver brazed to the commutator risers for maximum durability.
- Improved drive shaft and damper are designed for longer life.
- Dynamic balancing to 5 grain-inches is performed on each armature and fan.
- Cast aluminum axial fan provides more cooling air throughout entire speed range and eliminates blade flattening at high speed.
- → Latest high temperature insulating materials used for longer life.
- Armatures and field coils are vacuum impregnated to insure maximum insulation performance

PRODUCT SPECIFICATIONS:

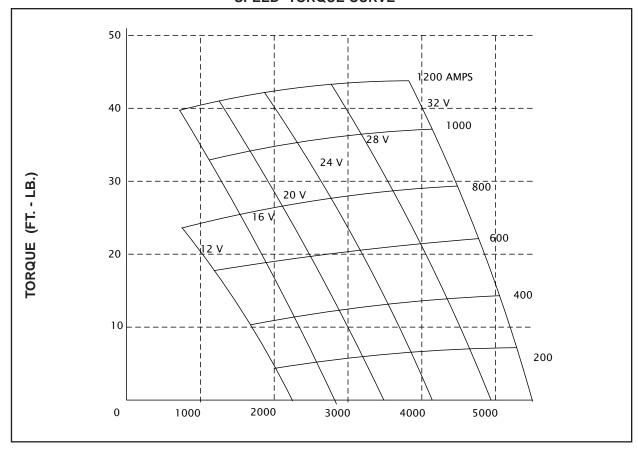
LENGTH:	12.25 INCHES	MAXIMUM OVERSPEED:	14,000 RPM
DIAMETER:	5.52 INCHES	TYPICAL STARTER OUTPUT AT 1000 RPM WITH 20V INPUT:	9.8 HP
WEIGHT (APPROXIMATE):	32 LBS	MAXIMUM OPERATING ALTITUDE:	55,000 FT
RATED OUTPUT:	9 kW	MAXIMUM STATIC TORQUE:	1500 IN-LB.
RATED TERMINAL VOLTAGE:	28 V DC	OVER HUNG MOMENT	149 IN-LB MAX.
COOLING:	BLAST-COOLED WITH FAN	RATED START LOCKED ROTOR TORQUE:	20 FTLB 800 AMPS 10 V MAX.
CONT. LOAD WITHIN SPEED RANGE:	300 AMPS	MAXIMUM ALLOWABLE START CURRENT & VOLTAGE:	1700 AMPS 28 V
GENERATOR MODE SPEED RANGE:	7,200-12,000 RPM	EQUALIZING VOLTAGE AT RATED LOAD CURRENT:	1.49 -1.97 V
MINIMUM SPEED:	6,800 RPM 28 V 300 AMPS	RESISTANCE RANGE IN SERIES WITH THE SHUNT FIELD:	0.5 - 35
MINIMUM SPEED FOR REGULATION:	7,200 RPM 30 V 300 AMPS	ALLOWABLE BRUSH WEAR:	0.700 IN.
MAXIMUM SPEED FOR REGULATION:	13,000 RPM	ALLOWABLE COMMUTAR WEAR:	0.200 IN.

SPEED- LOAD CURVE





SPEED- TORQUE CURVE





APC 300SG SERIES GENERATORS

The 300SG AMP series starter-generators were designed for the starting of turbine engines. This starter-generator is used as an engine-driven source of DC power and are normally rated at 28 volts, 300 amperes over a speed range of 7,200-12,000 rpm.

Interpole and compensating winding are provided in the negative circuit to prevent field distortion and insure favorable commutation conditions.

TYPICAL AIRCRAFT APPLICATIONS:

CESSNA: CITATION 650 & APU FAIRCHILD: METRO II,III,IV,V **GENERAL ATOMICS: PREDATOR B**

CASA: 212 HINDUSTAN: D0-228 JETSTREAM: 31, 32

MARSH AVIATION: OV10A CONV.



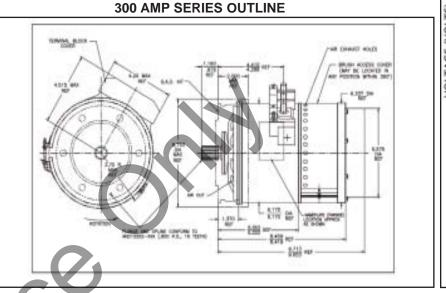
DESIGN FEATURES:

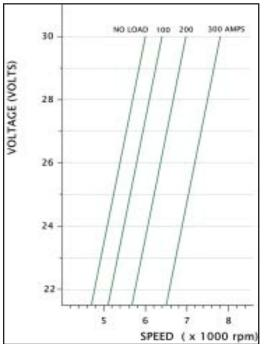
- Trailing type brush holders and instant filming altitude treated split brushes provide excellent commutation.
- Armature conductors are silver brazed to the commutator risers for maximum durability.
- Wedge type armature construction and steel banding insure safe over speed condition.
- Latest high temperature insulating materials used for longer life.
- Armatures and field coils are vacuum impregnated to insure maximum insulation performance.
- Dynamic balancing to 5 grain-inches is performed on each armature and fan.
- Super precision bearings are carefully selected and packed with high temperature grease to fit application as needed.
- Torsional vibration dampener is installed to eliminate torsional vibrations.

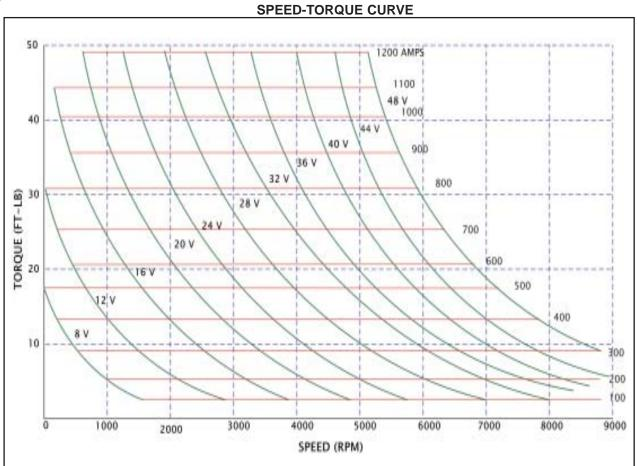
PRODUCT SPECIFICATIONS:

LENGTH:	12.25 INCHES	MAXIMUM OVERSPEED:	14,000 RPM
DIAMETER:	5.52 INCHES	TYPICAL STARTER OUTPUT AT 1000 RPM WITH 20V INPUT:	9.8 HP
WEIGHT (APPROXIMATE):	32 LBS	MAXIMUM OPERATING ALTITUDE:	55,000 FT
RATED OUTPUT:	9 kW	MAXIMUM STATIC TORQUE:	1500 IN-LB.
RATED TERMINAL VOLTAGE:	28 V DC	OVER HUNG MOMENT:	149 IN-LB MAX.
COOLING:	BLAST-COOLED WITH FAN	RATED START LOCKED ROTOR TORQUE:	20 FTLB 800 AMPS 10 V MAX.
CONT. LOAD WITHIN SPEED RANGE:	300 AMPS	MAXIMUM ALLOWABLE START CURRENT & VOLTAGE:	1700 AMPS 28 V
GENERATOR MODE SPEED RANGE:	7,200 -12,000 RPM	EQUALIZING VOLTAGE AT RATED LOAD CURRENT:	1.49 -1.97 V
MINIMUM SPEED:	6,800 RPM 28 V 300 AMPS	RESISTANCE RANGE IN SERIES WITH THE SHUNT FIELD:	0.5 - 35
MINIMUM SPEED FOR REGULATION:	7,200 RPM 30 V 300 AMPS	ALLOWABLE BRUSH WEAR:	0.700 IN.
MAXIMUM SPEED FOR REGULATION:	13,000 RPM	ALLOWABLE COMMUTAR WEAR:	0.200 IN.

SPEED-LOAD CURVE









APC 400SG SERIES GENERATORS

The 400SG AMP series starter-generators were designed for the starting of turbine engines. This starter-generator is used as an engine-driven source of DC power and are normally rated at 30 volts, 400 amperes over a speed range of 7,200-12,000 rpm.

Interpole and compensating winding are provided in the negative circuit to prevent field distortion and insure favorable commutation conditions.

TYPICAL AIRCRAFT INSTALLATIONS:

SAAB: 340

RAYTHEON: HAWKER 700, 800, 800XP & APU CANADAIR: CL215, 415 WATER-BOMBER

BOMBARDIER: LEARJET-60 & APU

NAL: SARAS

DEHAVILLAND: DASH 8-400 & APU

EMBRAER: EMB-120

MARSH AVIATION: S2 TRACKER CONVERSION



DESIGN FEATURES:

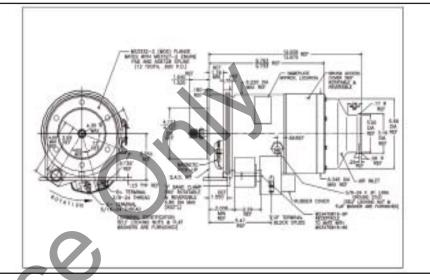
- → Improved drive shaft and damper are designed for longer life.
- Dynamic balancing to 5 grain-inches is performed on each armature and fan.
- Armature conductors are silver brazed to the commutator risers for maximum durability.
- → Latest high temperature insulating materials are used for longer life.
- Armatures and field coils are vacuum impregnated to insure maximum insulation performance.
- Super precision bearings are carefully selected and packed with high temperature grease to fit application as needed.
- → Wedge type armature construction and steel banding insure safe over speed condition.
- Cast aluminum axial fan provides more cooling air throughout entire speed range and eliminates blade flattening at high speed.

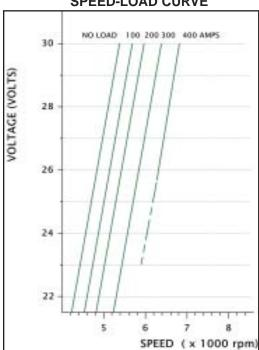
PRODUCT SPECIFICATIONS:

LENGTH:	12.90 INCHES	MAXIMUM OVERSPEED:	14,000 RPM
DIAMETER:	6.21 INCHES	TYPICAL STARTER OUTPUT AT 1000 RPM WITH 20V INPUT:	12.5 HP
WEIGHT (APPROXIMATE):	37.5 LBS	MAXIMUM OPERATING ALTITUDE:	55,000 FT
RATED OUTPUT:	12 kW	MAXIMUM STATIC TORQUE:	1600 IN-LB.
RATED TERMINAL VOLTAGE:	30 V DC	OVER HUNG MOMENT:	165 IN-LB MAX.
COOLING:	BLAST-COOLED WITH FAN	RATED START LOCKED ROTOR TOROUE!	20 FTLB 800 AMPS 12 V MAX.
CONT. LOAD WITHIN SPEED RANGE:	400 AMPS	MAXIMUM ALLOWABLE START CURRENT & VOLTAGE:	2000 AMPS 30 V
GENERATOR MODE SPEED RANGE:	7,200-12,000 RPM	EQUALIZING VOLTAGE AT RATED LOAD CURRENT:	1.49 -1.97 V
MINIMUM SPEED:	6,800 RPM 28 V 400 AMPS	RESISTANCE RANGE IN SERIES WITH THE SHUNT FIELD:	0.5 - 35
MINIMUM SPEED FOR REGULATION:	7,200 RPM 30 V 400 AMPS	ALLOWABLE BRUSH WEAR:	0.700 IN.
MAXIMUM SPEED FOR REGULATION:	13,000 RPM	ALLOWABLE COMMUTAR WEAR:	0.200 IN.

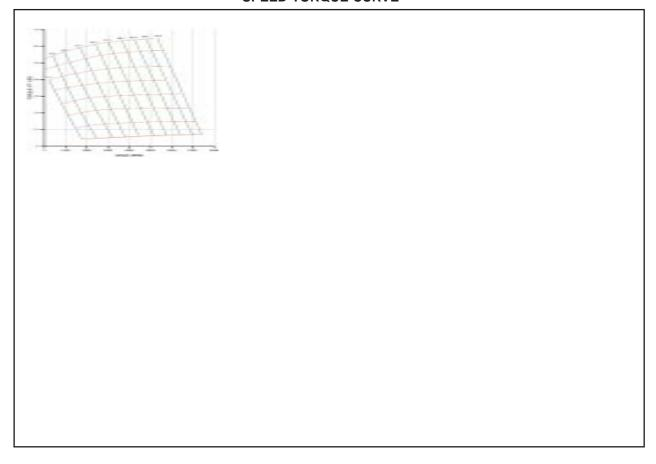
SPEED-LOAD CURVE

400 AMP SERIES OUTLINE





SPEED-TORQUE CURVE



APC FACTORY OVERHAULS

APC continues its efforts in customer satisfaction and product performance long after our generators are in use. APC's overhaul process is extremely thorough and precise, as well as affordable. APC can also upgrade your starter generator to our XL Series, during the overhaul. Typically, TBOs for our starter generators are 1,000 hours. The overhaul process ensures extended life of the generator and is performed by skilled APC-trained technicians on site, or at an APC authorized repair station utilizing state-of-the-art overhaul techniques and equipment. The average turn-around time for starter-generator overhauls is 5-6 business days.



APC has electrical and mechanical engineers as well as a quality control department on site, monitoring the entire overhaul process. Our generators are manufactured and assembled, mostly by the same employees who perform the overhauls. The standards by which the overhaul process adheres to, are the same standards that newly manufactured generators are subject to. By following these strict guidelines, APC starter generators that have undergone a complete and inspected overhaul, can perform for another 1,000 hours or more.

When a generator needs to be overhauled, many steps are taken towards its completion. This process begins with an initial inspection when the generator is received. The generator is checked in, inspected, documented and sent to the overhaul dept. It is then broken down, and its parts are serial numbered. This ensures that there is no mixing of parts, and for traceability of our generators. This also allows APC to track and validate information on all of its generators, including their performance and reliability in the field.



Each major component goes through its own overhaul process. These major components are replaced or refurbished to new condition, during the overhaut procedure. These components include the terminal block and fan, brushes, springs an spring holders, bearings, armatures, stators, commutator/end bells, drive shafts, dampener plate, and friction discs, etc. The armature is re-cut and re-balanced, the stator is completely re-sealed with new varnish, which is standard in the overhaul procedures. After all the necessary parts are overhauled, the generator is ready to be re-assembled.

Once the generator overhaul process is complete and it is reassembled, it is 100% tested. The product must be validated through Acceptance Test Procedures (ATP) and pass the final inspection policies strictly adhered to by our Quality Assurance Dept. After the final inspection is passed, the generator is carefully packed and prepared for shipping. The generator is now prepared to be sent to back to the customer.

After the complete inspection process is approved, the generator is then issued a proper FAA-8130 tag and the generator is placed in a protective bag. Each overhauled generator is specially packaged per commercial packaging specifications and/or customer requirements, and to prevent damage during shipping. Once packaged, the product is delivered by the best means possible or per customer specifications or instructions. When our customers receive their generators overhauled by APC, they can expect another 1000 hours of reliable performance. For more information on Aircraft Parts Corp. or our overhaul process, please contact us toll-free at 1-877-4APCMFG /(1-877-427-2634).

APC REPAIR STATIONS: UNI TED STATES AIRCRAFT PARTS CORP.

160 Finn Court Farmingdale, N.Y. 11735 Tel: 631-249-3053 Fax: 631-293-4131

APC SERVICE CENTER

4611 W. Harry Wi chi ta, KS. 67209 Tel: 316-943-8600 ax: 316-943-8603

FLITE COMPONENTS

2734 Burbank Street Dallas, TX 75235-2603 Tel: 214-350-5996 ax: 214-350-2849

FLIGHTCRAFT, INC.

7777 N.E. Airport Way Portland, OR 97218 Tel: 503-331-4220 ax: 503-331-4273

PETROLEUM HELI COPTERS

O. Box 9080 Lafayette, LA 70509 ГеI : 337-235-245 Fax: 337-232-6537

CANADI AN AERO ACCESSORI ES

170 George Craig Blvd. N.E. Calgary, Alberta T2E 7H2 403-250-9077 403-250-6841

AMERI CA -VIATION CENTER OMERCIO e SERVICOS LTD.

Av. Ayrton Senna, 2541 Aeroporto de Jacarepagua Cep 22775-000 Rio de Janeiro, RJ Brazil Tel: 55-21-2431-2505 Fax: 55-21-3325-9115

UNITED KINGDOM -AIRCRAFT COMPONENT SERVI CES/(AAR) - LONDON

35 Willow Lane Mitcham, Surrev CR4-4UQ United Kingdom Tel: 44-2086-402-225 ax: 44-2086-859-247

CSE AVIATION

Oxford Airport, Kidlington Oxford OX5 1RA, England Tel: 44-1865-844-200 Fax: 44-1865-379-123

EUROPE -EADS SOGERMA SERVICES Aéroport de Bordeaux-

Meri gnac R P 2 33701 Mérignac CEDEX Tel: 33 5 56 55 40 00 Fax: 33 5 56 55 28 37

ALRCRAFT COMPONENT SERVICES/(AAR)-AMSTERDAM

Kruisweg 705 2130 AB Hoofddorp The Netherlands Tel: 31-20-655-22-22 Fax: 31-20-653-47-77

RUAG AEROSPACE SERVICES GmbH

P. O. Box 1253 82231 Wessling

Tel: 49-8153/30-2706 ax: 49-8153/30-2148 NORTHERN EUROPE -PATRIA OSTERMANS AERO AB

Box 116 S-190 46 Stockholm-Arlanda Sweden

Tel: 46-8-593-787-00 Fax: 46-8-593-787-95

ASIA -C & A AVIATION (PTE) LTD. Bl dgs 110/143

East Camp, Seletar Airfield Si ngapore, 798370 Tel: 65-6481 2233 Fax: 65-6481 0827

SANTOKU AVIATION ELECTRIC

14-5 Higashi-kojiya 2 chome Ohta-ku, Tokyo 144-0033, Japan Tel: 81-3-3745-7711 Fax: 81-3-3745-0151

AUSTRALIA -AEOS - AIRCRAFT EQUIPMENT OVERHAUL & SALES, PTY. LTD.

29 Norman Street- Peakhurst Sydney, New South Wales 2210 Australia Tel: 61-2-8525-6444 Fax: 61-2-9534-3630

AEROLEC

Hangar 8, Kittyhawk Lane Parafield Airport Parafield, 5106 S. Australia Tel: 61-8-8258-2013 Fax: 61-8-8285-6788

APC DI STRI BUTORS: UNITED STATES

PERKINS AEROSPACE SUPPLY P. O. Box 517 Glen Oaks, NY 11004

Tel: 516-437-4110 Fax: 516-437-3930

FLITE COMPONENTS 2734 Burbank Street Dallas TX 75235-2603

Tel: 214-352-9751 Fax: 214-357-9912

PETROLEUM HELI COPTERS P. O. Box 90808

Lafayette, LA 70509 Tel: 337-235-2452 Fax: 337-232-6537

PRECISION HELIPARTS

495 Lake Mirror Rd. #800G Atlanta, GA 30349 Tel: 404-768-9090 Fax: 404-768-9006

SEATTLE AERO 12410 S. E. 32nd Street

Bellevue, WA 98005 Tel: 425-643-4220 Fax: 425-746-9517

AAR DISTRIBUTION One AAR Place 1100 Wood Dale Rd. Wood Dale, IL. 60191 Tel: 630-227-2000

Fax: 630-227-5589

ALRCRAFT COMPONENT SERVICES

330 S. E. 15th Street Pompano Beach, FL 33060 Tel: 954-781-0398 Fax: 954-781-0398

AVI ALL

CANADA:

AVI ALL

AVI ALL

AVI ALL

AVLALI

AVI ALI

P. O. Box 619048

2750 Regent Bl vd.

Dallas, TX 75261-9048

Tel: 1-800-AVIALL-1

Contact: Skelly Joe

CANADI AN AERO ACCESSORI ES

Calgary, Alberta T2E 7H2

657 Barnes Rd., Suite #1

Boi brand, Quebec J7G 2S8

Mississauga, Ontario L4T 3Z8

Enfield, Nova Scotia B2T 1K3

170 George Craig Blvd. N.E.

Fax: 972-586-1982

Tel: 403-250-9077

Fax: 403-250-6841

Tel: 902-873-4646

Fax: 902-873-3932

907 Cure-Boivin

Tel: 450-437-3844

Fax: 450-437-3997

7150 Torbram Road

Tel: 905-676-1695 Fax: 905-676-9046

4840 Cowley Crescent

Tel: 604-270-6144

Fax: 604-270-3115

Tel: 204-775-8004

Fax: 204-786-1556

Vancouver Int'l Airport

Richmond, British Columbia

ASIA -AVI ALL PTE. LTD. 2 Loyang Lane #05-02 Singapore 508913 Tel: 65-6542-5420 Fax: 65-6542-8222

> AVI ALL AI RSTOCKS LTD. 604 New Bright Building 11 Sheung Yuet Road

Kowl oon, Hong Kong Tel: 852-2318-0233 Fax: 852-2331-9222

AUSTRALIA -AVI AQUI P

41 Kembla Street Chel tenham, Victoria 3192 Australia Tel: 61-3-9585-1211 Fax: 61-3-9585-1837

NEW ZEALAND AVIALL NEW ZEALAND LTD.

P. O. Box 73-055 Auckland Intl Airport Tel: 64-9-275-0571

Cyril Kay Road Auckland, New Zealand Fax: 64-9-275-6569

W. G. COX AVIATION SUPPLIES

2073 Logan Avenue-Unit 9

Winnipeg, Manitoba R2R 0J1

1000 Stevenson Road N. Oshawa Municipal Airport Oshawa, Ontario L1J 5P5 Tel: 905-728-4741 Fax: 905-723-7698

SUPALR ALRLINE SUPPORT SVCS

Parallelstrasse 5 D-22851 Norderstedt Germany Tel: 49-40-529-8870 Fax: 49-40-529-8876

AVI ALL

Aviall Hoeksteen 153 2132 MX Hoofddorp Amsterdam, The Netherlands Tel: 31-20-653-1126 Fax: 31-20-653-1841

NORTHERN EUROPE -PATRI A OSTERMANS AERO AB Box 116

S-190 46 Stockholm-Arlanda Sweden Tel: 46-8-593-787-00

Fax: 46-8-593-787-95

SATALR A/S

Amager Ladevej 147A DK-2770 Kastrup Denmark Tel: 45-3247-0100

Fax: 45-3251-3434

From takeoff to landing, your partner in flight

MEMBERS OF:





APC IS AN F.A.A. APPROVED (FAR-145) REPAIR STATION: CERTIFICATION #MB1R316K



APC WORLD HEADQUARTERS: AIRCRAFT PARTS CORP. 160 FINN COURT FARMINGDALE, N. Y. 11735, U.S.A. PHONE: 631-249-3053 FAX: 631-293-4131 www.apcmfg.com

